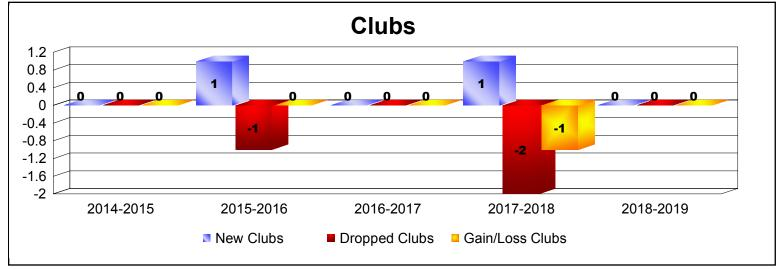
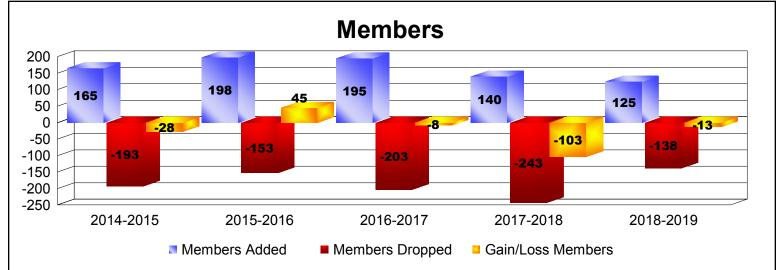
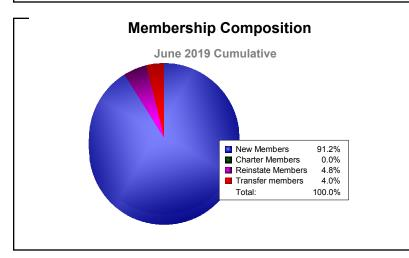
District 25 C

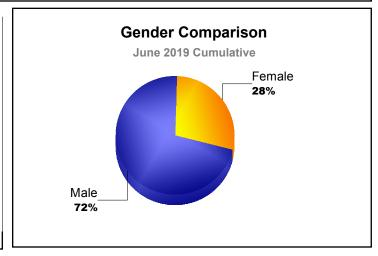
As of June 2019 Cumulative

Year	New Clubs	Dropped Clubs	Gain/ Loss Clubs	New Members	Charter Members	Reinstate Members	Transfer Members	Total Member Added	Total Members Dropped	Gain/ Loss Members
2014-2015	0	0	0	153	0	6	6	165	-193	-28
2015-2016	1	-1	0	142	44	11	1	198	-153	45
2016-2017	0	0	0	179	3	6	7	195	-203	-8
2017-2018	1	-2	-1	98	24	11	7	140	-243	-103
2018-2019	0	0	0	114	0	6	5	125	-138	-13
Average	0	-1	0	137	14	8	5	165	-186	-21









MBR0065 Page 1 of 1 10/3/2019 3:07:09PM